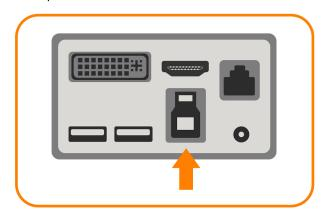
Instructional Guide

Aluminum Mini Docking Station

1. Connect the Docking Station to power supply with the included power cable.



2. Connect the Docking Station to your computer via USB.



- **3.** Download and install **DisplayLink** USB Graphics Software.
 - For PC download Click Here
 - For Mac download Click Here

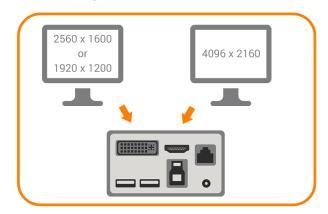


4. Connect monitors through HDMI or DVI.

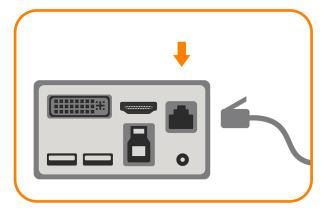
4k HDMI Video Output supports up to 4096 x 2160 Ultra HD resolutions with compatible devices.

DVI Output Port supports resolution up to 2560 x 1600 or 1920 x 1200 with compatible devices.

Maximum of 1080p when HDMI and DVI ports are used simultaneously.



5. Connect **Ethernet** cable for file sharing, downloads, streaming, web videos.



6. Use **four USB 3.0 Ports** to connect your peripherals at high-speed.

