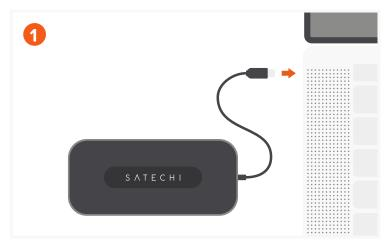
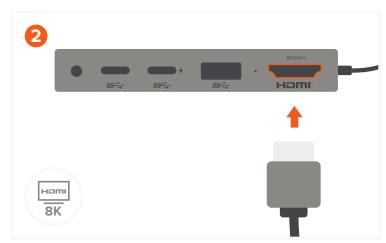
## **USB4 6-IN-1 MULTIPORT ADAPTER**



Connect the adapter to a USB-C port on your device.



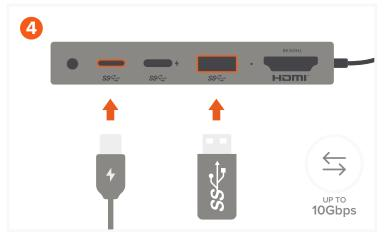
Use the HDMI port to output 8K HDMI to an external monitor or display – up to 60Hz.

Computer, cable and monitor need to support 8K macOS supports up to 4K at 60Hz



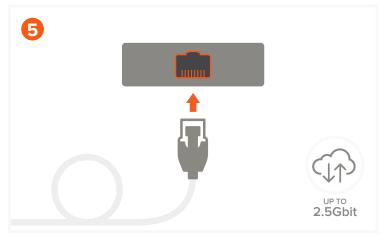
Use the USB-C PD port to charge your device up to 100W and use data transfer up to 10Gbps.

~15W is used for the adapter's operation Video output not supported



USB-A and USB-C data ports allows for transfer data at up to 10Gbps speed.

Does not support charging or CD readers, including Apple SuperDrive



Connect an Ethernet cable to the adapter's Gigabit Ethernet port with up to 2.5Gbit.



The 3.5mm audio jack supports input/output.

It may need to be connected manually during the initial connection setup on macOS by going to (System Preferences > Sound > Output/ Input > USB PnP Audio Device)